# C10XE

Stratus Extra Wide Asymmetric & Symmetric 2in-1 Clear Floor Direct Drive 10,000 LBS Capacity Electric Safety Lock Release Car Lift





Sales & Showroom
512-640-9896
5881 Imperial Loop Dr.
College Station, TX 77845
sales@stratusautoequip.com

WWW.STRATUSAUTOEQUIP.COM

#### **TECHNICAL**

MODEL: C10XE

• LIFTING CAPACITY: 10,000 LBS

• OVERALL HEIGHT: 153 1/2"

• OVERALL WIDTH: 134 5/8" WIDTH

• INSIDE COLUMN (SYMMETRIC): 124" /

(ASYMMETRIC): 118 1/2"

• MAX LIFTING HEIGHT WITH TRUCK

**ADAPTOR: 83"** 

• MAX LIFTING HEIGHT WITHOUT TRUCK

ADAPTORS: 76 <sup>3</sup>/<sub>4</sub>"

• MIN HEIGHT: 3 15/16"

DRIVE THROUGH (SYMMETRIC): 112

1/4" / (ASYMMETRIC): 107 11/16"

• MOTOR POWER: 3 HP

• MOTOR VOLTAGE: 220 V

(RECOMMEND 30A BREAKER)

• RATED FREQUENCY: 60 HZ

• PHASE: 1 PH

• HYDRAULIC OIL: RECOMMEND

AW46/AW32

• COLUMN THICKNESS OF STEEL: 6MM

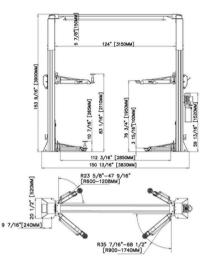
• CARRIAGE THICKNESS OF STEEL:

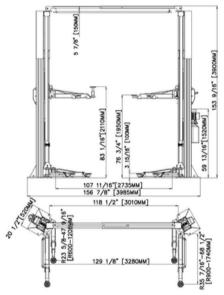
6MM

• ARMS THICKNESS OF STEEL: 6MM

**CABLE DIAMETER: 0.354"** 

#### **DIMENSIONS**





### Warranty

5 YEAR LIFTING STRUCTURE 3 YEAR HYDRAULIC 2 YEAR ELECTRIC

#### **FEATURES**

- Extra wide drive through: 112" Heavy duty 14-folds columns Clear floor symmetric & asymmetric 2-in-1 design Electric safety lock release Direct drive
- 4 Screw-up rubber pads
- 4 of 4" (100 MM) truck adapters included
- 4 of 3-stage arms
- 2 top limiter switches
- Anti-surge valves
- · Automatic arms restraints
- Proofed by dynamic test with 115% of rated capacity and static test with 150% rated capacity
- Powder coating finish: Granite Gray (RAL 7026) + Reinorange (RAL 2004)

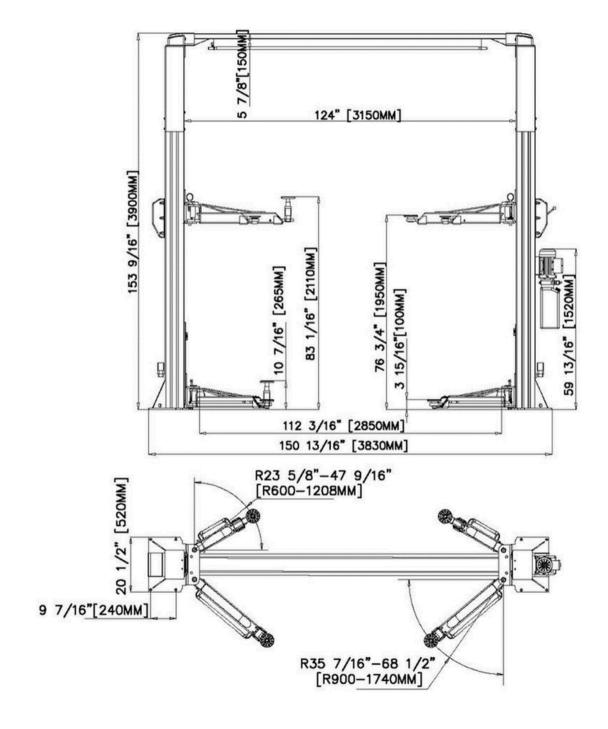
#### **Standard Accessories (Included)**

• 4 of 4" (100 MM) truck adapters included

## View it on the website here:



### **SYMMETRICAL**



## **ASYMMETRICAL**

